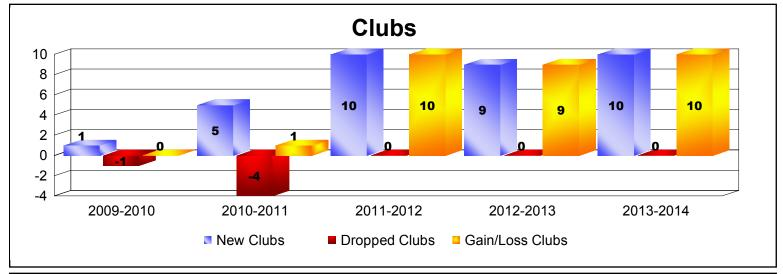
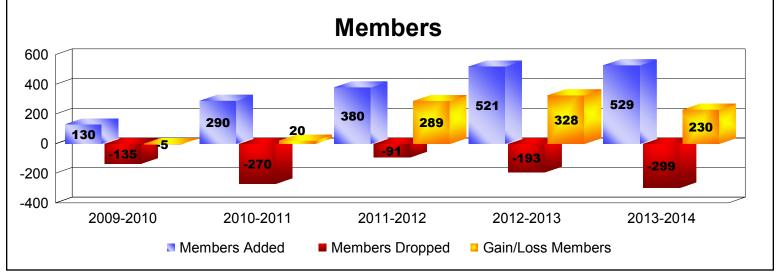
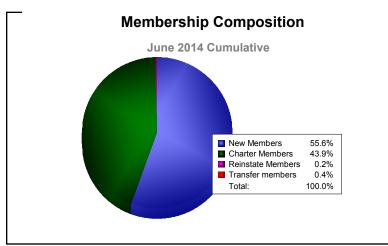
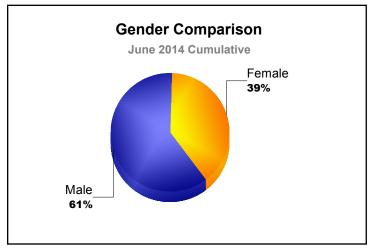
District 404 A1 As of June 2014 Cumulative

Year	New Clubs	Dropped Clubs	Gain/ Loss Clubs	New Members	Charter Members	Reinstate Members	Transfer Members	Total Member Added	Total Members Dropped	Gain/ Loss Members
2009-2010	1	-1	0	91	24	15	0	130	-135	-5
2010-2011	5	-4	1	108	113	69	0	290	-270	20
2011-2012	10	0	10	123	204	52	1	380	-91	289
2012-2013	9	0	9	318	189	14	0	521	-193	328
2013-2014	10	0	10	294	232	1	2	529	-299	230
Average	7	-1	6	187	152	30	1	370	-198	172









MBR0065 Page 1 of 1 9/2/2014 12:31:40PM